

B-LINE SERIES





Telescoping brackets

- · Completely adjustable, fits a range of stud spacing
- Mounts $1^{1}/_{2}$ ", $2^{1}/_{8}$ ", $2^{1}/_{2}$ ", and $2^{13}/_{16}$ " deep boxes
- Increased rigidity through center groove design
- Only two screws required to mount $1^{1\!/_{2}"}$ and $2^{1\!/_{8}"}$ box depths
- Pre-punched screw holes provide for easy box installation
- Bar is marked with a scale for stud spacing
- Finish: Pre-galvanized





UPC/Part Number	Catalog Number	Stud Spacing	Box Qty.
799038 63001	BB2-16T	11" to 18"	50
799038 63002	BB2-24T	15½" to 26"	50

Patent Pending

Box mounting clip

- Allows for pre-fabrication of the electrical box prior to installing the box onto the bracket
- Tool-less, simply installs by snapping onto the bracket and requires no hardware to secure

UPC/Part	Catalog	Description	Box
Number	Number		Qty
799038 63003	BB2TSC	Box Mounting Clip	100

Patent Pending





Shown mounted on box

ŲL)us

Floor mount box supports

- BBF floorstand provides the most rigid support in the industry
- Far-side support accomodates 6", 51/2", 35/8", and 21/2" stud depths
- · Fold-out tab built-in to attach floor stand to stud if desired
- Integral "wings" provide rigid support when floorstand is mounted between studs
- Optional cable containment clip securely attaches to floorstand without hardware
- Patented Marty Mouse[™] ears enable boxes to be secured with or without the plaster rings
- Finish: Pre-galvanized



UPC/Part Number	Catalog Number	Box Center Height	Box Qty
782051 52944	BBF15	15" Floorstand	25
782051 52945	BBF18	18" Floorstand	25
782051 52946	BBF24	24" Floorstand	25
782051 52947	BBFC	Cable Containment Clip	25
782051 52948	BBF15C	15" Floorstand with Cable Containment Clip	25
782051 52949	BBF18C	18" Floorstand with Cable Containment Clip	25
782051 52950	BBF24C	24" Floorstand with Cable Containment Clip	25

Patent







BBF15



BBF24



BBFC




BBFxxC

Double sided box support bracket


- Double sided box support designed for pre-fab installations.
- Unit can be installed on either side of stud without repositioning box or devices
- Patented Marty-Mouse[™] ears feature an innovative keyhole pattern to secure outlet box to bracket with or without plaster ring
- Marty-Mouse ears simplify wiring of pre-fab units. Plaster ring can be removed for full access to box contents while box remains in place
- Wider box opening accommodates one or two gang adjustable plaster rings (B1AJ & B2AJ - see pg. 19)
- Enhanced far-side support stands up during drywall installation and out performs competitor brackets
- Finish: Pre-galvanized





UPC/Part Number	Catalog Number	Stud Size	Box Qty
781011 38645	BB73	31/2" & 21/2"	50
781011 38717	BB74	4", 3½" & 2½"	50
781011 38759	BB76	6", 5½", 3½", 2½"	25

Patent # 5595362



Single sided box support brackets

- Improved far-side support prevents box movement in wall cavity
- Adjustable far-side supports designed to help reduce labor
- Brackets may be piggy-backed in series
- Not recommended for pre-installed wiring devices. See BB70 (page 5) for an improved pre-fab assembly solution



UPC/Part Number	Catalog Number	Stud Size	Box Qty
781011 18190	BB4-23	31/2" & 21/2"	100
781011 18200	BB4-4	4", 3½" & 2½"	100
781011 18202	BB4-6	6", 5½", 3½", 2½"	100







Double sided support brackets

UPC/Part

Number

799038 48375

799038 48376

799038 48377

Improved far-side support prevents box movement in wall cavity

Catalog

Number

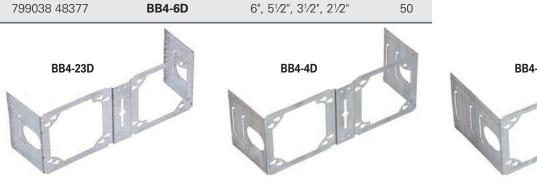
BB4-23D

BB4-4D

BB4-6D

- Adjustable far-side supports designed to help reduce labor
- Ruff-IN[™] assemblies available with box, plaster ring and ground wire






Stud Size

31/2" & 21/2"

4", 31/2" & 21/2"



Box support brackets

- Interlocking wrap-around design provides extra rigidity
- Compatible with 1-gang and 2-gang Rapid Ring[™] and adjustable plaster rings (see pages 9 & 10)
- Adjustable for varying stud depths (2¹/₂" to 6"); simply bend bracket for 21/2", 31/2" and 4" depths
- For 51/2" depth, snap the BB70E into the next notch on the bracket side
- Integral mounting tabs for attaching plaster rings
- Multiple brackets may be ganged together
- Available factory assembled as part of the Ruff-IN[™] pre-fab line with box, mud ring, and ground wire
- Finish: Pre galvanized

Box

Qty

50

50



UPC/Part Number	Catalog Number	Metal Stud Size	Box Qty
799038 56399	BB70	2 ¹ /2" - 4"	50
799038 56400	BB70E*	51⁄2" - 6"	50

Patent #944236B2

*BB70E (Sold separately, must be used with BB70)





(floor stand) See page 8.

Multiple box mounting brackets

- Increased strength and rigidity help withstand the stress of drywall installation
- Supports most US & Canadian boxes and plaster rings 4" SQ. and $4^{11}\!\prime_{16}$ " SQ
- Compatible with 1-gang and 2-gang Rapid Ring[™] and adjustable plaster rings (see pages 9 & 10)
- Available factory assembled as part of the Ruff-IN[™] pre-fab line with box(es), mud ring(s), and ground wire(s)
- Finish: pre-galvanized
- Patent pending

UPC/Part Number	Catalog Number	Stud Size	Box Qty
781011 02898	BB8-16	16"	25
781011 02900	BB8-24	24"	25



Open box support mounting brackets

- Open box support allows for adjustability of box position between studs
- Supports most U.S. and Canadian boxes and/or plaster rings 4" SQ., 4¹¹/₁₆" SQ., 5" SQ., and multi-gang boxes
- Fits up to 11/2" wide studs 16" to 24" on center
- Compatible with Rapid Ring™ & adjustable plaster rings (see pages 9 & 10)
- Field cut to adjust to non-standard stud spacings
- Stamped markings at 1/4", 1/2", and 1" increments to allow the installer to easily locate the desired box position
- Available factory assembled as part of the Ruff-IN pre-fab line with box(es), mud ring(s), and ground wire(s)
- BB7AP alignment plate centers and secures box to the bracket, allows for easy adjustment of box location
- Finish: pre-galvanized
- Patent pending

UPC/Part Number	Catalog Number	Stud Size	Box Qty
781011 45325	BB7-16	16"	25
781011 45328	BB7-24	24"	25
799038 59494	BB7AP		100



BB7AP

Uni-Mount[™] box supports

- Provides a secure box support and features a built-in plaster ring
- Rigid bracket design eliminates the need for far-side support
- Guide tabs ensure alignment on studs
- Ruff-IN[™] assemblies available with box, plaster ring and ground wire
- Fire stop pad can be pre-installed in boxes if desired
- Not recommended for pre-installed wiring devices. (See BB70 on page 5 for an improved pre-fab assembly solution)

c(UL)us



UPC/Part Number	Catalog Number	Plaster Ring	Box Qty
782051 22768	BB40-08	1/2" raise	50
782051 22771	BB40-10	⁵‰" raise	50
782051 22772	BB40-12	³ ⁄4" raise	50
782051 22773	BB45-08	1/2" raise	50
782051 22774	BB45-10	⁵⁄%" raise	50
782051 22775	BB45-12	³ ⁄4" raise	50



Heavy duty box hanger

- Supports octagonal or square boxes on 24" span
- Bendable ends mount 1¹/₂" or 2¹/₈" deep boxes without tools
- Self-centering feature positions box on center
- Includes BA50C4T box mounting clip
- Ultimate static load capacity: 50 lbs. (without dedicated dropwire)
- Static load capacity: 70 lbs. (with dedicated dropwire) 35 lbs. Canada
- Finish: pre-galvanized







	Sox mounting (5.10	CULUS
UPC/Part Number	Catalog Number	Description	Box Qty
781011 96490	BA50	Box Hanger	25
781011 96491	BA50D	Box Hanger for Box with 11/2" Extension	25
782051 18460	BA50A	Adjustable Box Hanger for T-Bar	10

Box mounting bracket accessories

- BBFS-18 floor stand ensures consistent box height and eliminates need to measure for proper install height
- Can be used with BB7, and BB8 brackets (see page 6)
- Finish: pre-galvanized

UPC/Part	Catalog	Description	Box
Number	Number		Qty.
79903851597	BBFS-18	Floor Stand	25



BBFS-18 Installed (Can be used with BB7 or BB8 brackets)

Floor mounted box support

- See BBF series (see page 3) for a better solution
- Provides support for electrical box from floor track or concrete forms
- 18" length with break-away feature for 12" or 16" box mounting
- Finish: pre-galvanized



UPC/Part	Catalog	Description	Box
Number	Number		Qty.
78101103623	BB-18	Floor Mounted Box Support	50



Rapid Ring[™] self-adjusting box ring

- Self-adjusting to various wall thickness and types of tile
- Easy off/quick release protective plate
- Works with wall thickness up to 2"
- Completely tool-free trim-out phase
- Manufactured in the USA with union-made assemblies
- Fits most standard boxes and B-Line series brackets
- One-source supplier for full line of 1-gang to 4-gang product offerings
- Easy to route around raised surface on the protective plate
- UL Listed





Box Plate (Includes Protective Plate)















UPC/Part Number	Catalog Number	Use With	Box Qty
782051 68758	B1RRP4C	1-Gang - 4" Square Electrical Box 1	25
782051 68760	B1RRP5C	1-Gang - 411/16" Square Electrical Box 1	25
782051 68759	B2RRP4C	2-Gang - 4" Square Electrical Box 1	25
782051 68761	B2RRP5C	2-Gang - 411/16" Square Electrical Box 1	25
782051 68762	B3RRPC	3-Gang - Electrical Box ^{1, 2}	10
782051 68763	B4RRPC	4-Gang - Electrical Box ^{1, 3}	10

Covered by and/or use under one or more of the following U.S. patents: 8,575,484, 8,658,894

- ¹ Minimum electrical box depth is 21/8"
- ² Keyhole knockouts allow use on 2-gang electrical box
- ³ Keyhole knockouts allow use on 3-gang electrical box

Rapid Ring[™] sleeve



B1RRR









B4RRR

UPC/Part Number	Catalog Number	Use With	Box Qty	ۍ ال
782051 68741	B1RRR	1-Gang - 4" & $4^{11}/_{16}$ " Square Electrical Box ^{1, 4, 5}	25	LIST
782051 68742	B2RRR	2-Gang - 4" & $4^{11}/_{16}$ " Square Electrical Box ^{1, 4, 5}	25	
782051 68743	B3RRR	3-Gang - Electrical Box ^{1, 4, 5}	10	
782051 68744	B4RRR	4-Gang - Electrical Box ^{1, 4, 5}	10	_

Covered by and/or use under one or more of the following U.S. patents: 8,575,484, 8,658,894

¹ Minimum electrical box depth is 21/8"

⁴ Wall thickness range: ¹/₂" minimum to 1¹/₄" maximum

⁵ Stop plates included with sleeve

Rapid Ring[™] sleeve extender

B2RRE

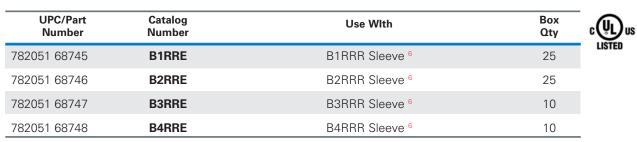




B3RRE



B4RRE



Covered by and/or use under one or more of the following U.S. patents: 8,575,484, 8,658,894

⁶ Sleeve extender is an optional accessory to extend maximum wall thickness range to 2" (order separately, mounting hardware included)

BB2TSC Series

- Box assembly comes with box mounting clip attached
- BB2TSC boxes can be field mounted, in the proper location, to telescoping brackets by snapping the box mounting clip (on the back of the box assembly) over the installed bracket
- Telescoping brackets can be purchased separately (see page 2)













Back of box assembly

Assembly part number & components


Assembly	Plaster Ring Type	Mounting Clip	Вох Туре
BB2TSC-1104DA	1 Gang %" Plaster Ring	Box Mounting Clip	4" Square 2½" Deep Box Stranded Ground
a			
BB2TSC-1204DA	1 Gang 1¼" Plaster Ring	Box Mounting Clip	4" Square 2½" Deep Box Stranded Ground


Assembly part number & components - cont.

Assembly	Plaster Ring Type	Mounting Clip	Вох Туре
BB2TSC-1AJ4DA	1 Gang Adjustable Plaster Ring	Box Mounting Clip	4" Square 2½" Deep Box Stranded Ground
		Contra Design	
BB2TSC-1RR4DA	1 Gang Rapid Ring	Box Mounting Clip	4" Square 2½" Deep Box Stranded Ground
	11 S F	Contraction of the second	
BB2TSC-2104DA	2 Gang %" Plaster Ring	Box Mounting Clip	4" Square 2½" Deep Box Stranded Ground
		Contra Tala	
BB2TSC-2204DA	2 Gang 1¼" Plaster Ring	Box Mounting Clip	4" Square 2½" Deep Box Stranded Ground
		Contra Total	
BB2TSC-2AJ4DA	2 Gang Adjustable Plaster Ring	Box Mounting Clip	4" Square 2½" Deep Box Stranded Ground
		Carlo Bran	
BB2TSC-2RR5DA	2 Gang Rapid Ring	Box Mounting Clip	41½6" Square 2½" Deep Box Stranded Ground
		COLOR BILL	

BB816 Series

- Increased strength and rigidity help withstand the stress of stress of drywall installation
- Assemblies shipped with box installed on left side of bracket, as shown below, unless otherwise specified





Assembly part number & components






Assembly	Plaster Ring Type	Bracket	Вох Туре
BB816-104DA-1-X-X	1 Gang %" Plaster Ring	16" 3-Hole Position Bracket	4" Square 2½" Deep Box Stranded Ground
BB816-204DA-1-X-X	1 Gang 1½" Plaster Ring	16" 3-Hole Position Bracket	4" Square 2½" Deep Box Stranded Ground

Assembly part number & components - cont.

Assembly	Plaster Ring Type	Bracket	Вох Туре
BB816-AJ4DA-1-X-X	1 Gang Adjustable Plaster Ring	16" 3-Hole Position Bracket	4" Square 2½" Deep Box Stranded Ground
BB816-RR4DA-1-X-X	1 Gang Rapid Ring	16" 3-Hole Position Bracket	4" Square 2½" Deep Box Stranded Ground
BB816-104DA-2-X-X	2 Gang 1/2" Plaster Ring	16" 3-Hole Position Bracket	4" Square 2½" Deep Box Stranded Ground
BB816-204DA-2-X-X	2 Gang 1¼" Plaster Ring	16" 3-Hole Position Bracket	4" Square 2½" Deep Box Stranded Ground
BB816-AJ4DA-2-X-X	2 Gang Adjustable Plaster Ring	16" 3-Hole Position Bracket	4" Square 2½" Deep Box Stranded Ground
BB816-RR5DA-2-X-X	2 Gang Rapid Ring	16" 3-Hole Position Bracket	4 ¹ ½6 ^{°°} Square 2½ ^{°°} Deep Box Stranded Ground

BB716 Series

- Increased strength and rigidity help withstand the stress of drywall installation
- Assemblies shipped with box installed on left side of bracket, as shown below, unless otherwise specified.
- Assemblies include BB7AP alignment plate for easy adjustment of box location





Assembly part number & components


Assembly	Plaster Ring Type	Bracket	Alignment Plate	Вох Туре
BB716-104DA-1-X-X	1 Gang %" Plaster Ring	16" Open Box Mounting Bracket	BB7AP	4" Square 2½" Deep Box Stranded Ground
BB716-204DA-1-X-X	1 Gang 1¼" Plaster Ring	16" Open Box Mounting Bracket	BB7AP	4" Square 2½" Deep Box Stranded Ground
	0		R 44	

Assembly part number & components - cont.

Assembly	Plaster Ring Type	Bracket	Alignment Plate	Вох Туре
BB716-AJ4DA-1-X-X	1 Gang Adjustable Plaster Ring	16" Open Box Mounting Bracket	BB7AP	4" Square 2½" Deep Box Stranded Ground
BB716-RR4DA-1-X-X	1 Gang Rapid Ring	16" Open Box Mounting Bracket	BB7AP	4" Square 21%" Deep Box Stranded Ground
BB716-104DA-2-X-X	2 Gang %" Plaster Ring	16" Open Box Mounting Bracket	BB7AP	4" Square 2½" Deep Box Stranded Ground
			2	
BB716-204DA-2-X-X	2 Gang 1¼" Plaster Ring	16" Open Box Mounting Bracket	BB7AP	4" Square 2½" Deep Box Stranded Ground
			1 ² 31	
BB716-AJ4DA-2-X-X	2 Gang Adjustable Plaster Ring	16" Open Box Mounting Bracket	BB7AP	4" Square 2½" Deep Box Stranded Ground
			· · · · · · · · · · · · · · · · · · ·	
BB716-RR5DA-2-X-X	2 Gang Rapid Ring	16" Open Box Mounting Bracket	BB7AP	4 ¹¹ /16" Square 2 ¹ /8" Deep Box Stranded Ground

BB70 Series

- Interlocking wrap-around design provides extra rigidity
- Bracket pre-assembled at 3⁵/₈", back tabs can be folded out for 4", purchase BB70E as add on for 5¹/₂" and 6" stud spacing options
- Multiple brackets may be ganged together











Assembly part number & components

Assembly	Plaster Ring Type	Bracket	Box Type
BB70-358-1104DA	1 Gang ½" Plaster Ring	Stud Mount Bracket - 3%" Stud Depth	4" Square 2½" Deep Box Stranded Ground
BB70-358-1204DA	1 Gang 1¼" Plaster Ring	Stud Mount Bracket - 3%" Stud Depth	4" Square 2½" Deep Box Stranded Ground

Assembly part number & components - cont.

Assembly	Plaster Ring Type	Bracket	Вох Туре
BB70-358-1AJ4DA	1 Gang Adjustable Plaster Ring	Stud Mount Bracket - 3% Stud Depth	4" Square 2%" Deep Box Stranded Ground
BB70-358-1RR4DA	1 Gang Rapid Ring	Stud Mount Bracket - 3%" Stud Depth	4" Square 2½" Deep Box Stranded Ground
	NU St		
BB70-358-2104DA	2 Gang 5/8" Plaster Ring	Stud Mount Bracket - 35%" Stud Depth	4" Square 2½" Deep Box Stranded Ground
BB70-358-2204DA	2 Gang 1¼" Plaster Ring	Stud Mount Bracket - 35%" Stud Depth	4" Square 2½" Deep Box Stranded Ground
BB70-358-2AJ4DA	2 Gang Adjustable Plaster Ring	Stud Mount Bracket - 35%" Stud Depth	4" Square 2½" Deep Box Stranded Ground
	Con De		
BB70-358-2RR5DA	2 Gang Rapid Ring	Stud Mount Bracket - 35/8" Stud Depth	4 ¹¹ /16" Square 2½" Deep Box Stranded Ground

Adjustable plaster rings

- Adjustable plaster ring can be used with 4" square, 21/8" deep boxes and fits a range of drywall thicknesses
- Plaster ring can be adjusted after sheet rock, mud, or tile is installed without removing the wiring devices
- Helps reduce labor and requirements for multiple products of varying wall thicknesses



UPC/Part Number	Catalog Number	Description	Depth	Box Qty.
782051 49200	B1AJ	One Device Adjustable Ring	³ ⁄4" - 1 ¹ ⁄2"	25
782051 49201	B2AJ	Two Device Adjustable Ring	⁵ /8" - 1 ¹ /2"	25
782051 53426	B3AJ	Three Device Adjustable Ring	³ /4" - 1 ¹ /2"	25
782051 53427	BRAJ	Round Device Adjustable Ring	³ /4" - 1 ¹ /2"	25



Firestop pads

- SpecSeal®^t power shield electrical box inserts are used to protect an electrical box and maintain fire-resistance ratings of wall assemblies when the horizontal separation between metallic boxes on opposite sides of the wall is less than 24"
- The intumescent insert is designed to install inside the box, directly against the back wall
- SpecSeal^{®†} power shield expands a minimum of 24 times its original size, when exposed to high temperatures or flames, to quickly seal off the passage of fire and smoke
- Simple to install. SpecSeal®^t power shields are sized to fit typical outlet boxes and feature an adhesive strip on the back of the pad to ensure adhesion to the back of the electrical box. Installs quickly with no mess/residue
- The low profile design maximizes the area inside the electrical box
- Water resistant no soluble or hygroscopic ingredients

UPC/Part Number	Catalog Number	Size & Description	Box Qty.
78205149195	EP44	3¾" x 3¾" x 1½" for 4" Square Box	20
78205149196	EP45	4½" x 4½" x 1/8" for 411/16" Square Box	20

FM



Properties	Electrical Box Inserts
Color:	Red
Weight:	EP44 - 0.08 lbs. (0.036 kg) EP45 - 0.10 lbs. (0.045 kg)
Volume:	EP44 - 1.75 cu in. (28.8 cu cm.) EP45 - 2.50 cu in. (41.0 cu cm.)
Expansion Begins:	350°F (177°C)
Expansion Range:	350°F to >1000°F (177°C - 537°C)
Volume Expansion:	16 to 24X (free expansion)
In Service Temperature:	<130°F (54°C)
Oven Aging:	No Change (60°C)*
Humidity Exposure:	No Change (60°C, 98% R.H.)*
Shelf Life:	No Limit
STC Rating:	64

* Evaluation of physical properties and total expansion.

[†]SpecSeal[®] is a registered trademark of Specified Technologies Inc.

Metal protector plates

BPS1

- Protects box contents from drywall mud, paint and debris
- Protector plates provided with all wiring device assemblies
- Can be installed on plaster rings with or without pre-installed wiring devices
- Helps protect pre-installed wiring devices from damage during drywall installation
- Design transmits force of drywall installation to the plaster ring not the wiring device
- Domed plate for toggle switches allows for clearance between the plate and switch, and helps eliminate scratching of the devices
- Two protector plates are required for two device plaster rings

BPS2



BPR2





UPC/Part Number	Catalog Number	Devices	Plaster Ring Style	Box Qty.
782051 49197	BPR1	Receptacles, GFCI, Decorator, None	One Device	50
782051 38937	BPS1	Toggle Switches	One Device	50
782051 49199	BPR2	Receptacles, GFCI, Decorator, None	Two Device	50
782051 38938	BPS2	Toggle Switches	Two Device	50

Conduit quick caps & spacers


- Helps eliminate the time consuming method of duct taping conduit stubs
- Properly space conduit for any 4" square box
- Quick caps maintain spacing and help keep conduit free from dirt and debris
- Quick spacers are designed to separate and secure conduit during concrete pours
- Quick anchor spacers are designed to separate and secure conduit with rod anchor hole during concrete pours
- New EMT sizes now available

		UPC/Part Number	Catalog Number	Conduit Size	Box Qty.
		782051 22356	BCS-8	1/2" Rigid Conduit	50
	BCS & BES	782051 40057	BES-8	1/2" EMT Conduit	50
	Conduit	782051 22357	BCS-12	3⁄4" Rigid Conduit	50
	Spacers	782051 40058	BES-12	3/4" EMT Conduit	50
	7	782051 22358	BCS-16	1" Rigid Conduit	50
		782051 40059	BES-16	1" EMT Conduit	50
		782051 22359	BCS-8C	1/2" Rigid Conduit	50
	BCS-C	782051 40060	BES-8C	1/2" EMT Conduit	50
	BES-C	782051 22361	BCS-12C	3⁄4" Rigid Conduit	50
	Conduit Caps	782051 40061	BES-12C	3/4" EMT Conduit	50
	2	782051 22362	BCS-16C	1" Rigid Conduit	50
		782051 40062	BES-16C	1" EMT Conduit	50
		799038 55808	BCS-12AS	3⁄4" Rigid Conduit	50
	BCS-AS Anchor	799038 55809	BCS-16AS	1" Rigid Conduit	25
	Spacers	Patent #5896892			

Concrete box clamp

- Secures electrical boxes in concrete block
- Quickly installs with no tools required
- Works for single or double gang boxes
- Completely re-usable
- Able to be used with flush mount rings or penetrating rings when block wall will be covered

UPC/Part	Catalog	Description	Box
Number	Number		Qty.
79903863423	BB-4SCBC	Concrete Box Clamp	25







Cable support

- Can be push mounted to stud for positioning
- Stiffening ribs and more material for rigid design
- Zip tie locking tab allows trouble-free securing of cables
- Attaches to stud using only one screw
- Allows cables to be positioned a minimum of 1¹/₄" from face of stud as required by NEC Article 300.4(D)

UPC/Part	Catalog	Description	Box
Number	Number		Qty.
79903843761	BRC6M	Cable Support	100

Note: Canadian applications are limited to wood studs only.

Cable Type	Size	Cable Capacity
Non-Metallic Cable (NM)	14/2, 14/3, 12/2, 12/3, 10/2, 10/3, 8/2 with ground	8
(INIVI)	8/3, 6/2 with ground	6
Metal Clad Cable (MC)	14/2, 14/3, 14/4, 12/2, 12/3, 12/4, 10/2 with ground	6
	10/3, 10/4 with ground	5
Armored Cable (AC)	14/2, 14/3, 14/4, 12/2, 12/3, 12/4, 10/2 with ground	6
(AC)	10/3, 10/4 with ground	5
Flexible Cable	5⁄16"	6
(BX)	3/8"	5



Push support onto stud



Insert cables to be secured



Support stays mounted to stud while securely attached with one screw



Once cables are inserted, wrap ziptie around the end of the support to secure the cables

Cable support

- For use on wood or metal stud
- Allows cables to be positioned a minimum of 11/4" from face of stud as required by NEC Article 300.4(D)

UPC/Part	Catalog	Description	Box
Number	Number		Qty.
79903862843	BRCJ	Cable Support	100



Surface	Cable Type	Size	Cable Capacity
Wood	Non-Metallic	14/2, 12/2, 10/2, 14-3, 12-3, 10-3 w/ground	Max 6
	Non-Metallic	8/2, 6/2 w/ground	Max 4
Metal Stud	Metal Clad (MC)	14/2, 12-2, 10-2, 14-3, 12-3, 10-3, 14-4, 12-4, 10-4 w/ground	Max 4
Furring Strip & Hat Channel	Armored Cable (AC)	12-2, 10-2, 8-2, 14-3, 12-3, 10-3, 14-4, 12-4, 10-4 w/ground	Max 4
Furring Strip & Hat Channel	Flexible Conduit (BX)	5/16" & 3/8"	Max 4
Metal Stud (Canada only)	Non-Metallic Sheathed Cable	14-2, 12-2, 10-2,14-3, 12-3, 10-3 w/ground	Max 4



Notes: Read safety/installation instruction sheet in packages before use.

Eaton reserves the right to make changes to the specifications, materials, equipment, prices, or the availability of products at any time without prior notice. While every effort has been made to assure the accuracy of information contained in this catalog at the time of publication, we cannot accept responsibility for inaccuracies resulting from undetected errors or omissions.